


Model NR662-OD Series Residential Tankless Water Heater Specification Sheet

- Standard Input- Gas consumption ranges from 15,000 BTUh to 140,000 BTUh
- Capacity Range- Flow rates from 0.5 GPM up to 6.6 GPM
- Compact Design- ANSI Z21.10.3/CSA 4.3 certified design that can be wall-mounted outdoors.
- Durable Steel Casing with Polyester Coating
- No Venting Required Outdoor (-OD) model does not require any additional vent pieces
- Uniform Energy Factor (UEF) 0.82
- Temperature Controls Includes 120°F (default), 130°F, 135°F, or 140°F standard temperature settings*
- Safety Devices- Flame Sensor, Overheat Prevention Device, Lighting Protection Device, Freeze Protection, Fan Rotation Detector
- Additional Features Temperature Lockout, High Elevation Adjustment, Built-in display window
- 12-Year** Limited Heat Exchanger Warranty for Standard Residential Use
- 5-Year Limited Parts Warranty
- 1-Year Reasonable Labor Warranty
- **Approvals** CSA (US Only), UPC***, NSF, Low NOx Complies with SCAQMD Rule 1146.2 (14 ng/J or 20ppm) low NOx regulations.



OD Model









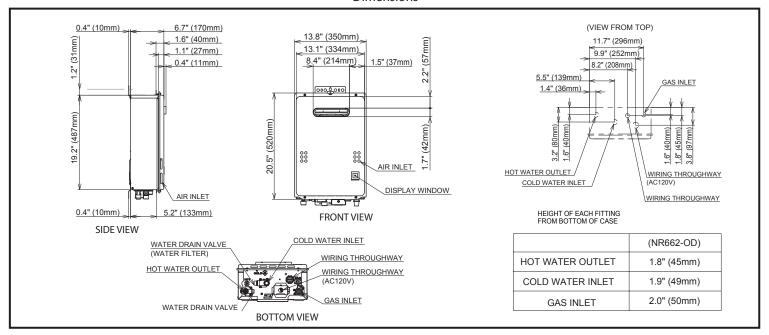


^{*}Optional remote thermostat can adjust temperature from 115°F - 160°F in 5°F intervals

^{**12} Years replacement on the heat exchanger when the product is used in a single family dwelling. 3 Years replacement on heat exchanger when the product is used for commercial capacity, if it is used in other than a single family dwelling, or if the product is supplied with pre-heated or circulated water (an aquastat being the minimum pump control requirement). Refer to the Noritz Limited Warranty for complete coverage details.

^{***} This product complies with California AB 1953 Low Lead Law and Section 1417(d) of the Safe Drinking Water Act.

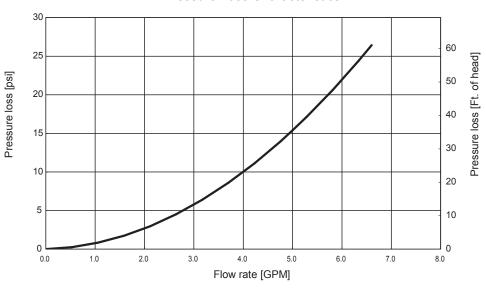
Dimensions



Flow Rates

Temperature Rise (°F)	30	40	45	50	60	70	80	90	100
Flow Rate (GPM)	6.6	5.8	5.3	4.6	3.8	3.3	2.9	2.6	2.3

Pressure Loss Characteristics



Specifications

Model Name			NR662-OD				
Weight			35 (pounds)				
Water Holding Capacity			0.15 Gallon (0.5 L)				
C +	Water Inlet		3/4"				
Sizes	Hot Water Outlet		3/4"				
	Gas Inlet		3/4"				
Power	Supply		120 VAC (60 Hz), less than 4 amperes				
rowei	Consumption		NG: 38W LP: 39W Freeze Prevention 138W				
Freeze Protection			Outdoor: -4°F				
Temperature Settings with		°F Mode	115-140°F (In 5°F intervals) (6 Options)				
Optional Ren	note Controller	°C Mode	46-48°C (In 1°C intervals), 50, 55, 60°C (In 5°C intervals) (6 Options)				
Default Temperature Options		°F Mode	120, 130, 135, 140°F (Default is 120°F)				
		°C Mode	50, 54, 57, 60°C (Default is 50°C)				